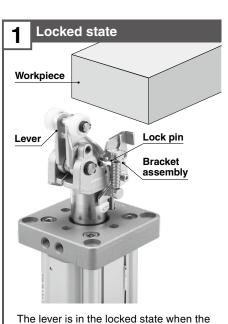
Heavy Duty Stopper Cylinder/ Lock Release Specification ROHS

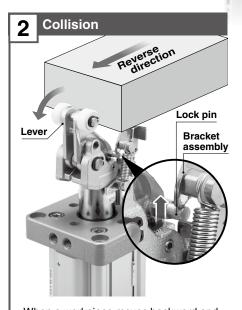
Ø50, Ø63, Ø80

Prevents lever damage when a transferred workpiece moves backward

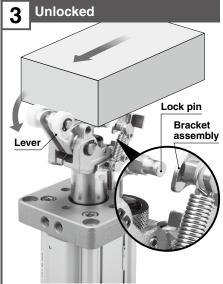
Prevents damage by releasing the locked lever when a pallet suddenly moves backward and collides with the lever



The lever is in the locked state when the lock pin is hooked on the bracket assembly.



When a workpiece moves backward and collides with the lever, the lock pin unhooks from the bracket assembly as the lever is pushed backward.



When the lock pin is unhooked from the bracket assembly, the lever becomes unlocked, which allows the workpiece to pass through.

■ A part number for the built-in shock absorber with a scraper (option) is available.

A scraper is mounted on the piston rod of the shock absorber. This can reduce the entry of dust, foreign matter, and coolant. Example)

 $RS2H50-30DL-D\underline{Y}-M9BW-XC102$

Built-in Shock Absorber with Scraper

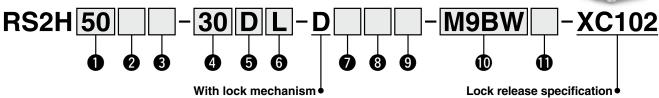
RS2H-XC102



RS2H-XC102



How to Order



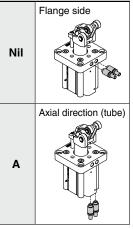
Bore size

50	50 mm	
63	63 mm	
80	0 80 mm	

2 Port thread type

Nil	Rc	
TN	NPT	
TF	G	

3 Piping direction



4 Cylinder stroke

30	30 mm (ø50, ø63)		
40	40 mm (ø80)		

6 Roller material

	•		
L		Resin	
	M	Carbon steel	

5 Action

D	Double acting	
В	Double acting spring type	
T	Single acting/spring extend	

Option*1

Nil	Without option	
C With cancel cap		
S	With lever detection switch*2	

- *1 Options can be combined. . Indicate the option symbols in the order of "C" then "S."
- *2 For details on the lever detection switch, refer to the standard model.

8 Positional relationship of the lever and port

O i comonia romanomo por mono roma por c				
Nil	Transfer direction Port	Q	Port Transfer direction	
P	Port Transfer direction	R	Transfer direction	

9 Shock absorber

Nil	Standard
Υ	Shock absorber with scraper

10 Auto switch

<u> </u>			
Nil	Without auto switch (Built-in magnet)		
The applicable auto switches are the same as			

- those for the standard model.
- Auto switches are shipped together with the product but do not come assembled.

Number of auto switches (Number of auto switches mounted)

Nil	2
S	1

Replacement Parts/Shock Absorber

Bore size [mm]	Order no.	
	Standard	With scraper
50	RS2H-R50	RS2H-R50-X2666
63	RS2H-R63	RS2H-R63-X2666
80	RS2H-R80	RS2H-R80-X2666

■ Specifications and dimensions: Same as those of the standard model

The shock absorber can be replaced individually. Mounting of the built-in shock absorber with a scraper is interchangeable with the standard shock absorber (RS2H-R
).