

# **Connectable Modular Components**





Line Filter AFF Series



AMD Series



Activated Carbon Filter **AMK** Series



Mist Separator Regulator AWM-D Series



Micro Mist Separator Regulator AWD-D Series



Common Supply Regulator AR M-D Series



Mist Separator AM Series

5-Port Solenoid Valve Plug-in Type SY3000/5000-X990



F.R.L. Units AC Series



3-Port Solenoid Valve/Residual Pressure Release Valve with Detection of Main Valve Position VP546/746 Series



Residual Pressure Relief 3-Port Solenoid Valve VP546E/746E Series



2-Port Solenoid Valve JSXM Series



**OSHA Standard Compliant** Pressure Relief 3-Port Valve with Locking Holes VHS-D Series



3-Color Display Digital Flow Switch PF3A 7H Series

# Allows for space saving and reduced piping labor

# Installation area: Max. 59% reduction

(356,970 mm<sup>2</sup> = 866,700 mm<sup>2</sup>)

Width Reduced by **255** mm (815 mm ← 1070 mm)


Height Reduced by 372 mm (438 mm ← 810 mm)

## Connectable modular components p.3

## Various attachment options p.3

- · Component and piping connection directions p.4
- · Size conversion is possible p.5

# Simple Specials System p.6,7

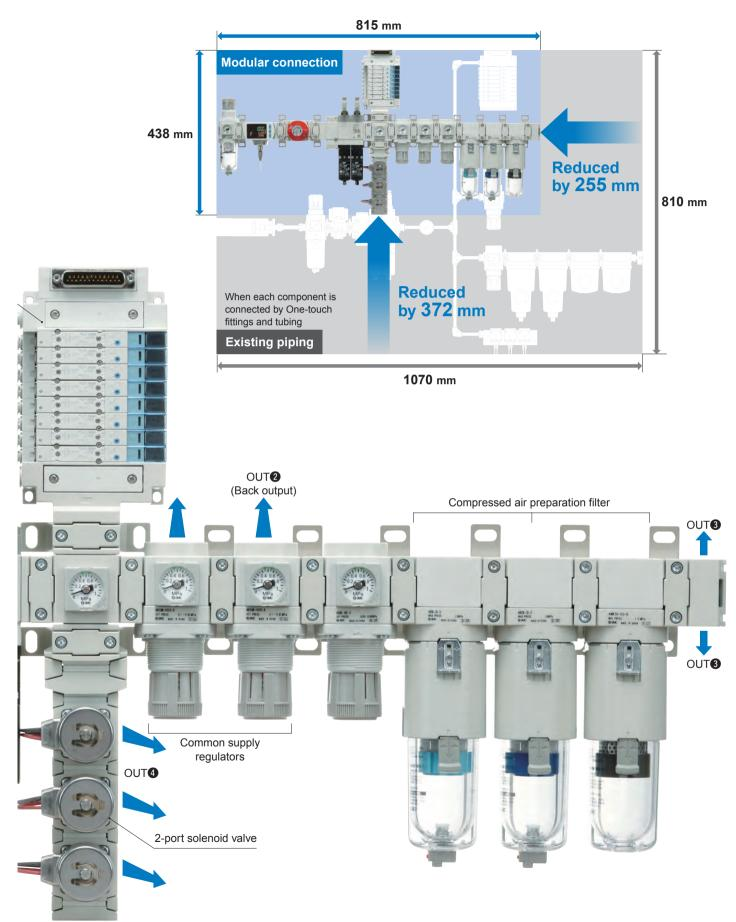


5-port solenoid valve

OUT 1

OUT	Output air from 5-port solenoid valve	OUT <b>3</b>	Output air of required purity class
OUT2	Output air from common air supply regulator	OUT <b>4</b>	Output air from 2-port solenoid valve





**SMC** 

# **Connectable Modular Components**















5-Port Solenoid Valve



3-Port Solenoid Valve/
Residual Pressure
Release Valve with
Detection of Main
Valve Position
VP546/746 Series
p. 10



2-Port Solenoid Valve

# **Various Attachment Options**

A wide range of component types, sizes, connection directions, and piping directions are available.

#### Pressure Switches



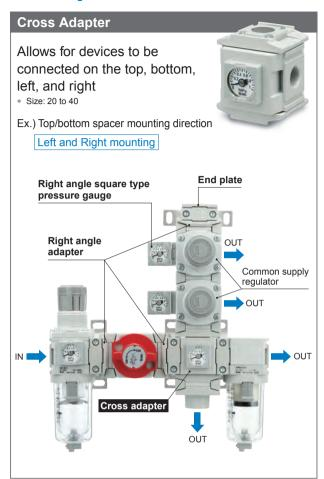
Spacers

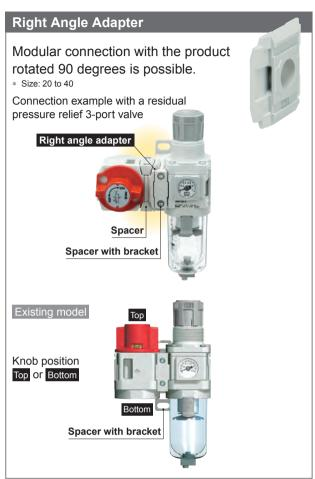


■ Piping Adapters

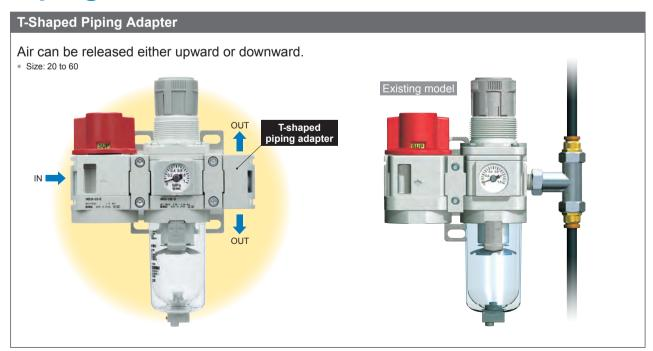
Piping Adapter E⊡00-D series	L-Shaped Piping Adapter E□00L-D Series	T-Shaped Piping Adapter <b>E</b> □ <b>00T-D</b> Series	End Plate E□00E-D serie
10	1		
Right Angle Adapter <b>E</b> □ <b>10T-D</b> Series	Reducing Adapter E□10R-D series	Cross Adapter <b>Y</b> □4M-D series	
Allows for modular connection with the product rotated 90 degrees	Allows for modular connection with products 1 body size larger or smaller	Allows for devices to be connected on the top, bottom, left, and right	
10	10		

# **Component connection directions**






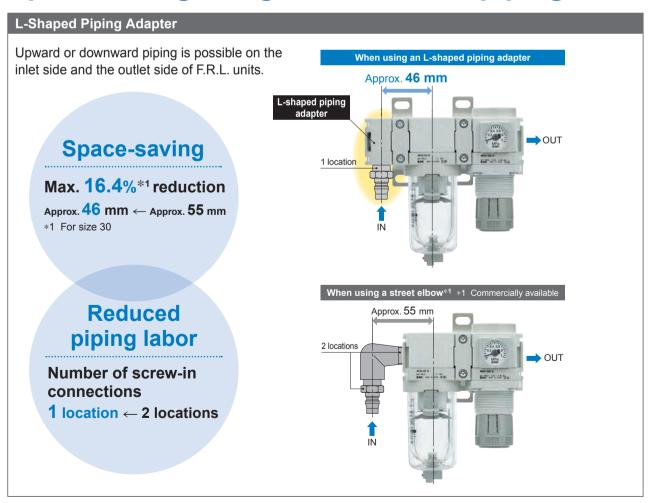
# **Piping connection directions**



# Size conversion is possible Flow capacity UP Reduced number of element replacements



# Space-saving design and reduced piping labor



# **Simple Specials System**

A system designed to respond quickly and easily to your special ordering needs



#### **Short lead times**

This system enables us to respond to your special needs (additional machining, accessory assembly, or the designing of a modular unit) and deliver your personalized products as quickly as standard products.


## **Repeat orders**

Once we receive a simple special part number from one of your previous orders, we will process the order, manufacture the product, and deliver it to you as quickly as possible.

Please contact your local sales representative for more details.

#### Combination example 1

L-shaped piping adapter E300L-03-D · · · · · · 1 pc.
Spacer with bracket Y300T-D ························4 pcs.
Air filte AF30-03-D · · · · · · 1 pc.
Regulator AR30-03E1-D · · · · · · 1 pc.
Cross spacer Y34-03-D · · · · · 1 pc.
Pressure relief 3-port valve VHS30-03-D · · · · · · 1 pc.



#### Combination example 2

 Piping adapter

 E300-03-D
 2 pcs.

 Spacer with bracket

 Y300T-D
 2 pcs.

 Mist separator regulator

 AWM30-03-D
 1 pc.

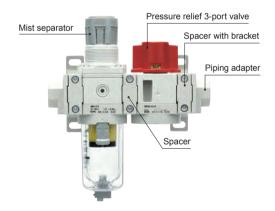
 Spacer

 Y300-D
 1 pc.

 Pressure relief 3-port valve

 VHS30-03-D
 1 pc.


#### \* Please contact your local sales representative for ordering procedures.



#### Combination example 3

- \* Avoid mounting the lubricator on the inlet side.
- \* If a pressure relief 3-port valve is installed on the inlet side of the digital flow switch, causing a backflow of air, the measured value will change.

\* Please contact your local sales representative for ordering procedures.





# **Simple Specials System**

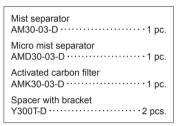
#### Combination example 4

\* Please contact your local sales representative for ordering procedures.



#### Combination example 5


Please contact your local sales representative for ordering procedures.






#### Combination example 6

\* Please contact your local sales representative for ordering procedures.



- \*1 Connection threads are not available for the residual pressure relief 3-port solenoid valve. Select a piping adapter
- \*2 Refer to the **Web Catalog** for details on the spacer with bracket and piping adapter.



7



# **Connectable Modular Components**

## F.R.L. Units AC



- Modular design with uniform body style
- Better visibility & environmental resistance
   2-layer construction: The bowl is covered with a transparent bowl guard.
   Better visibility: 360°
- No tools are required.
   Easier replacement of the element (AF-D only)

E15:34 2.

Series	Port size	
AC20 to 60-D Air filter, Regulator, Lubricator	1/8, 1/4, 3/8, 1/2, 3/4, 1	
AC20A to 60A-D Filter regulator, Lubricator		
AC20B to 60B-D Air filter, Regulator		
AC20C to 40C-D Air filter, Mist separator, Regulator	1/8, 1/4, 3/8, 1/2	
AC20D to 40D-D Filter regulator, Mist separator		

# Common Supply Regulator AR□M(K)-D



- Supply different pressure for multiple applications OUT port is on the back of the product.
- Space-saving design and reduced piping labor
- Branch piping

Series	Port size	Set pressure [MPa]
AR20M-D to AR40M-D	1/8, 1/4, 3/8, 1/2	0.05 to 0.85 0.02 to 0.2
AR20MK to AR40MK-D With backflow function	1/8, 1/4, 3/8, 1/2	0.1 to 0.85 0.1 to 0.2

## Mist Separator Regulator AWM-D Micro Mist Separator Regulator AWD-D



- Transparent bowl guard Improved environmental durability due to 2-layer construction (Body sizes 30 and larger) Better visibility: 360°
- Lightweight: Max. 40.7% reduction (0.24 kg)

Series	Port size	Set pressure [MPa]	Nominal filtration rating [µm]
AWM20 to 40-D	1/8, 1/4, 3/8, 1/2	0.05 to 0.85 0.05 to 0.2	0.3
AWD20 to 40-D	1/8, 1/4, 3/8, 1/2	0.05 to 0.85 0.05 to 0.2	0.01

# 3-Color Display Digital Flow Switch PF3A7/8 H(-L)



- Flow ratio 100:1
- A wide range of flow measurement is possible with 1 product.
- IO-Link compatible (For "-L")
- A 4-screen display digital flow switch with pressure/temperature sensor is available.
   Simultaneous measurement of the (accumulated) flow rate, pressure, and temperature is possible. [For the PF3A8□H(-L)]

Series	Applicable combinations	Flow range [L/min]
PF3A701H(-L)/PF3A801H-L	AC30-D	1000
PF3A702H(-L)/PF3A802H-L	AC40-D	2000





# **Connectable Modular Components**

## **Compressed Air Preparation Filter** Line Filter AFF Mist Separator AM **Micro Mist Separator AMD Activated Carbon Filter AMK**





- Compliant with ISO 8573-1 compressed air purity Transparent bowl guard (2-layer construction)
- Face-to-face and depth dimensions reduced by up Color-identifiable elements
- Lightweight: Max. 50% reduction (0.19 kg)
- Flow capacity: Max. 50% increase
- (Body size: 30, 40)
- A model with an element service indicator is also available. (AFF, AM, AMD)

Series	Port size	Nominal filtration rating [  [  [  ]	Oil concentration on the outlet side [mg/m³]
AFF20 to 60-D Line filter	1.0 (Filtration efficiency: 99%)	_	
AM20 to 60-D Mist separator	1/8, 1/4, 3/8, 1/2, 3/4, 1	0.1 (Filtration efficiency: 99%)	Oil mist 1 (≈ 0.8 ppm) or less
AMD20 to 60-D Micro mist separator		0.01 (Filtration efficiency: 99.9%)	Oil mist 0.1 (≈ 0.08 ppm) or less
AMK20 to 60-D Activated carbon filter		_	Oil vapor 0.003 (≈ 0.0025 ppm) or less

# **OSHA Standard Compliant Pressure Relief 3-Port Valve with Locking Holes**





- Improved flow rate characteristics: Max. 88% increase (VHS40-04-D)
- Energy saving: Zero blow-by of the air during switching of the handle
- OSHA (Occupational Safety and Health Administration) standard compliant
- Lower pressure drop contributing to energy saving Pressure drop reduced by up to 73%

Series	Port size	Applicable combinations
VHS20(W)-D	1/8, 1/4	AC20-D
VHS30(W)-D	1/4, 3/8	AC30-D
VHS40(W)-D	1/4, 3/8, 1/2	AC40-D
VHS40(W)-06-D	3/4	AC40-06-D
VHS50(W)-D	3/4, 1	AC50-D, AC60-D

## 5-Port Solenoid Valve SY3000/5000-X990



- Allows for space saving and reduced piping labor
- Flow rate characteristics C [dm3/(s·bar)] SY3000: 1.6, SY5000: 3.6
- Top ported/Side ported

Series	Applicable combinations
SY3000-X990	AC30-D
SY5000-X990	AC40-D





## Residual Pressure Relief 3-Port Solenoid Valve VP546E/746E





• Flow rate characteristics C [dm3/(s·bar)]

VP546E: 7.5 VP746E: 12.6


- A model with a soft start-up function is also available.
- Power consumption: 0.35 W (Without light)
- Features a check valve built into the pilot flow path

(Supports pilot pressure drops caused by pressure fluctuations on the inlet side)

Series	Applicable combinations
VP546E	AC30-D
VP746E	AC40-D

# 3-Port Solenoid Valve/Residual Pressure Release Valve with Detection of Main Valve Position VP546/746





- With main valve position detection function
   The main valve position detection function is used to detect inconsistencies between input signals and valve operations.
- Flow rate characteristics C [dm<sup>3</sup>/(s·bar)] VP546: 8.3

VP746: 12.3

• A model with a soft start-up function is also available.

Series	Applicable combinations		
VP546	AC30-D		
VP746	AC40-D		

## Direct Operated/Pilot Operated 2-Port Solenoid Valve JSX/JSX





- The coil orientation and blow port position can be selected.
- Electrical entry: Grommet, DIN terminal, Conduit, M12 connector

Series	Applicable combinations	Port size	Orifice diameter [mmø]
JSXM21	AC20-D	1/8, 1/4	3.2
JSXM31	AC30-D	1/4, 3/8	4
JSXM41	AC40-D	1/4, 3/8, 1/2	4

# Related Product (Modular System Components)





# Air Management System AMS20/30/40/60 Series

- Air consumption: Max. 62% reduction
   Monitors the machine standby conditions (when production stops) and automatically decreases the pressure.
   Reduces unnecessary air consumption
- Simultaneous measurement of the (accumulated) flow rate, pressure, and temperature is possible.
- Supports industrial communication





• Compatible with SMC wireless systems





Leading global pneumatics and industrial automation components manufacturer dedicated to sustainable factory automation.

Serving the industries of semiconductor, food & packaging, life science, automotive, machine tool, process, natural resource, and general needs for automation, controls, and process.

#### Global Presence

- 532 Sales Offices in 83 Countries
- **Production Facilities** in 29 Countries & Regions
- **Technical Centers in Japan,** the U.S., Europe, & China

#### **Extensive Product Line**

- 12,000 Basic Models with over 700,00 Variations
- Actuators
- Sensors & Switches
- Connectors
- Process Gas
- Electrical Products
- Vacuum
- Valves
- Air Preparation
- Static Control
- Chemical Handling
- Temperature Control Specialty Products

## North American Support

- 30 North American Locations
- Configure, Validate, & Download 3D & 2D Models from www.smcusa.com/products
- 2.6 Million sqft North American Headquarters of Engineering, **Production, Central Distribution** & Administration

## Sales Offices

Austin Dallas Denver El Paso Los Angeles **Phoenix Portland** San Jose

#### CANADA

Montreal Toronto

## CENTRAL

Chicago Cincinnati Cleveland Detroit **Des Moines Grand Rapids** Indianapolis **Kansas City** Milwaukee Minneapolis St. Louis

#### EAST

Atlanta Birmingham Boston Charlotte Knoxville Nashville **New Jersey** Rochester Tampa





© 2023 SMC Corporation of America, All Rights Reserved.

All reasonable efforts to ensure the accuracy of the information detailed in this catalog were made at the time of publishing. However, SMC can in no way warrant the information herein contained as specifications are subject to change without notice.

BP RRD 2.5M