Flame Resistant (Equivalent to UL-94 Standard V-0)

FR One-touch Fittings Manifold

Series KRM

Model

Compact piping possible.

Manifold piping possible.

Many varieties (8 types) are available.

One-touch fittings give the most efficient operation.

Cover (Option)



	Model	Por	ting	No. of	Port A	Port B	
		Port A	Port B	Port A	size	size	
	KRM11	One-touch fitting Or	One touch fitting	6 10	ø6 tube	ø10 tube	
_			One-touch fitting	6, 10	ø8 tube	ø12 tube	
	KRM12	One-touch fitting	Rc female thread	6, 10	ø6 tube	Rc 1/4	
_'		One-touch litting	no lemale imeau	0, 10	ø8 tube	Rc 3/8	

Applicable Tubing

Tubing material	FR double layer, FR soft nylon
Tubing O.D.	ø6, ø8, ø10, ø12

Specifications

Model	KRM11	KRM12				
Fluid	Air/Water Note)					
Maximum operating pressure	1.0 MPa					
Proof pressure	3.0 MPa					
Ambient and fluid temperature	-5 to 60°C (Water: 0 to 60°C) (No freezing)					
Thread	_	JIS B 0203 (Taper threads for piping)				
Accessory	None	Hexagon socket head blank plug with sealant: 1 pc.				

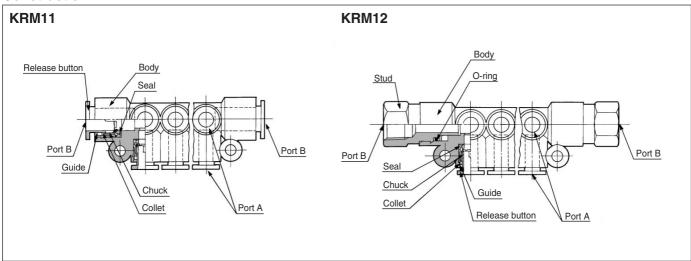


Note) Applicable for general industrial water. Please consult with SMC if using for other kinds of fluid. Also, the surge pressure must be under the maximum operating pressure.

Principal Parts Material

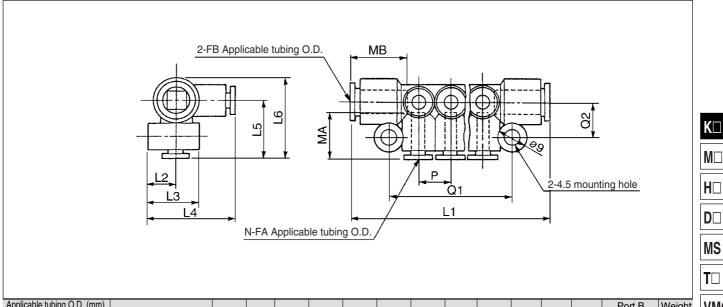
Body	Flame resistant PBT (UL-94 standard V-0)					
Stud	_	C3604BD				
Chuck	Stainless steel 304					
Guide	Stainless steel 304					
Collet	POM					
Seal	NBR					
Release button	Flame resistant PBT (UL-94 standard V-0)					
Cover	Flame resistant CR (UL-94 standard V-0)					

Construction



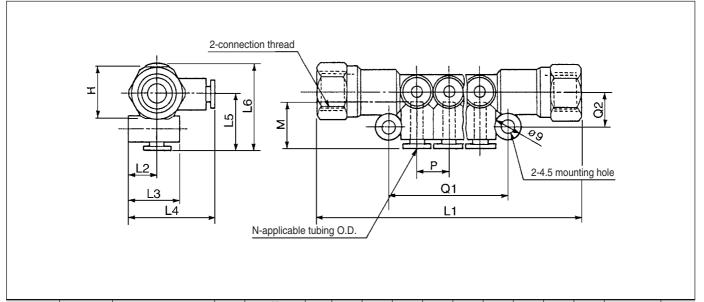
FR One-touch Fittings Manifold Series KRM

Dimensions: KRM11



Applicable tubing O.D. (mm)		Model	N.		12			1.5	1.0		01	00	N/A	МВ	Port B	Weight	
FA	FB	Model	N	LI	L2	L3	L4	L5	L6	P	Q1	Q2	MA	IVID	Min. bore	(g)	L
6	10	KRM11-06-10-6	6	76	10	19.5	31.5	21.5	31	13	47	13.5	17	21	7.5	29	
0	10	KRM11-06-10-10	10	102	10	19.5	31.5	21.5	31	13	73	13.5	17	21	7.5	39	
0	12	KRM11-08-12-6	6	85	11.5	22.5	35.5	24	34.5	15.5	55	14.7	18.5	22	0	41	
0	12	KRM11-08-12-10	10	116	11.5	22.5	35.5	24	34.5	15.5	86	14.7	10.5	22	9	57	

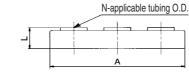
Dimensions: KRM12



	Applicable tubing O.D. (mm)	Connection thread Rc	Model	N	(width across flats)	L1	L2	L3	L4	L5	L6	Р	Q1	Q2	M	Port B Min. bore	Weight (g)
	6	1/.	KRM12-06-02-6	6	17	99	10	10.5	31.5	21.5	0.4	10	47	10.5	17	7.5	81
	0	/4	KRM12-06-02-10	10	17	125	10	19.5	31.5	21.5	31	13	73	13.5	17	7.5	91
	0	3/8	KRM12-08-03-6	6	10	108	11.5	00.5	35.5	24	04.5	15.5	55	117	18.5		97
8	9/8	KRM12-08-03-10	10	19	139	139	.5 22.5	35.5	24	34.5 15	15.5	86	14.7	10.5	9	112	

Spatter Cover 3: KRMC (Applicable: FR soft nylon)

			\ 11			
Applicab O.D.	•	N	Model	L	A	Weight (g)
	8	6	KRMC-06-6	40.5	7	2.5
C		10	KRMC-06-10	66.5	7	4
		6	KRMC-08-6	48	8	3
		10	KRMC-08-10	79	8	4.5



Refer to page 15-3-5 for spatter cover 1 and 2.



 $M\square$

 $H\square$

 $\mathsf{D}\square$

MS

 $\mathsf{T}\Box$

VMG



Safety Instructions

These safety instructions are intended to prevent a hazardous situation and/or equipment damage. These instructions indicate the level of potential hazard by labels of **"Caution"**, **"Warning"** or **"Danger"**. To ensure safety, be sure to observe ISO 4414 Note 1), JIS B 8370 Note 2) and other safety practices.

Caution: Operator error could result in injury or equipment damage.

Warning: Operator error could result in serious injury or loss of life.

Danger: In extreme conditions, there is a possible result of serious injury or loss of life.

Note 1) ISO 4414: Pneumatic fluid power--General rules relating to systems.

Note 2) JIS B 8370: General Rules for Pneumatic Equipment

Marning

1. The compatibility of pneumatic equipment is the responsibility of the person who designs the pneumatic system or decides its specifications.

Since the products specified here are used in various operating conditions, their compatibility for the specific pneumatic system must be based on specifications or after analysis and/or tests to meet your specific requirements. The expected performance and safety assurance will be the responsibility of the person who has determined the compatibility of the system. This person should continuously review the suitability of all items specified, referring to the latest catalog information with a view to giving due consideration to any possibility of equipment failure when configuring a system.

2. Only trained personnel should operate pneumatically operated machinery and equipment.

Compressed air can be dangerous if an operator is unfamiliar with it. Assembly, handling or repair of pneumatic systems should be performed by trained and experienced operators.

- 3. Do not service machinery/equipment or attempt to remove components until safety is confirmed.
 - 1. Inspection and maintenance of machinery/equipment should only be performed once measures to prevent falling or runaway of the driver objects have been confirmed.
 - 2. When equipment is to be removed, confirm the safety process as mentioned above. Cut the supply pressure for this equipment and exhaust all residual compressed air in the system.
 - Before machinery/equipment is restarted, take measures to prevent shooting-out of cylinder piston rod, etc.
- 4. Contact SMC if the product is to be used in any of the following conditions:
 - 1. Conditions and environments beyond the given specifications, or if product is used outdoors.
 - 2. Installation on equipment in conjunction with atomic energy, railway, air navigation, vehicles, medical equipment, food and beverages, recreation equipment, emergency stop circuits, clutch and brake circuits in press applications, or safety equipment.
 - 3. An application which has the possibility of having negative effects on people, property, or animals, requiring special safety analysis.



M

Common Precautions

Be sure to read before handling. For detailed precautions on every series, refer to main text.

Selection

⚠ Warning

1. Confirm the specifications.

Products represented in this catalog are designed for use in compressed air appllications only (including vacuum), unless otherwise indicated.

Do not use the product outside their design parameters.

Please contact SMC when using the products in applications other than compressed air (including vacuum).

Mounting

Marning

1. Instruction manual

Install the products and operate them only after reading the instruction manual carefully and understanding its contents. Also keep the manual where it can be referred to as necessary.

2. Securing the space for maintenance

When installing the products, please allow access for maintenance.

3. Tightening torque

When installing the products, please follow the listed torque specifications.

Piping

1. Before piping

Make sure that all debris, cutting oil, dust, etc, are removed from the piping.

2. Wrapping of pipe tape

When screwing piping or fittings into ports, ensure that chips from the pipe threads or sealing material do not get inside the piping. Also, when the pipe tape is used, leave 1.5 to 2 thread ridges exposed at the end of the threads.

Air Supply

⚠ Warning

1. Operating fluid

Please consult with SMC when using the product in applications other than compressed air (including vacuum). Regarding products for general fluid, please ask SMC about applicable fluids.

2. Install an air dryer, aftercooler, etc.

Excessive condensate in a compressed air system may cause valves and other pneumatic equipment to malfunction. Installation of an air dryer, after cooler etc. is recommended.

3. Drain flushing

If condensate in the drain bowl is not emptied on a regular basis, the bowl will over flow and allow the condensate to enter the compressed air lines.

If the drain bowl is difficult to check and remove, it is recommended that a drain bowl with the auto-drain option be installed.

For compressed air quality, refer to "Air Preparation Equipment" catalog.

4. Use clean air

If the compressed air supply is contaminated with chemicals, cynthetic materials, corrosive gas, etc., it may lead to break down or malfunction.

Operating Environment

\land Warning

- 1. Do not use in environments where the product is directly exposed to corrosive gases, chemicals, salt water, water or steam.
- 2. Do not expose the product to direct sunlight for an extended period of time.
- 3. Do not use in a place subject to heavy vibrations and/or shocks.
- 4. Do not mount the product in locations where it is exposed to radiant heat.

Maintenance

\land Warning

1. Maintenance procedures are outlined in the operation manual.

Not following proper procedures could cause the product to malfunction and could lead to damage to the equipment or machine.

2. Maintenance work

If handled improperly, compressed air can be dangerous. Assembly, handling and repair of pneumatic systems should be performed by qualified personnel only.

3. Drain flushing

Remove drainage from air filters regularly. (Refer to the specifications.)

4. Shut-down before maintenance

Before attempting any kind of maintenance make sure the supply pressure is shut of and all residual air pressure is released from the system to be worked on.

5. Start-up after maintenance and inspection

Apply operating pressure and power to the equipment and check for proper operation and possible air leaks. If operation is abnormal, please verify product set-up parameters.

6. Do not make any modifications to be product.

Do not take the product apart.



Quality Assurance Information (ISO 9001, ISO 14001)

Reliable quality of products in the global market

To enable our customers throughout the world to use our products with even greater confidence, SMC has obtained certification for international standards "ISO 9001" and "ISO 14001", and created a complete structure for quality assurance and environmental controls. **SMC** products to pursue meet customers' expectations while also considering company's contribution in society.

Quality management system $ISO\ 9001$

This is an international standard for quality control and quality assurance. SMC has obtained a large number of certifications in Japan and overseas, providing assurance to our customers throughout the world.







Environmental management system $ISO\ 14001$

This is an international standard related to environmental management systems and environmental inspections. While promoting environmentally friendly automation technology, SMC is also making diligent efforts to preserve the environment.

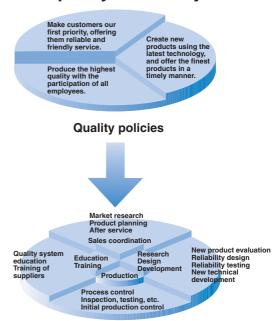






SMC

SMC's quality control system



Quality control activities

SMC Product Conforming to Inter

SMC products complying with EN/ISO, CSA/UL standards are supporting



The CE mark indicates that machines and components meet essential requirements of all the EC Directives applied.

It has been obligatory to apply CE marks indicating conformity with EC Directives when machines and components are exported to the member Nations of the EU.

Once "A manufacturer himself" declares a product to be safe by means of CE marking (declaration of conformity by manufacturer), free distribution inside the member Nations of the EU is permissible.

■ CE Mark

SMC provides CE marking to products to which EMC and Low Voltage Directives have been applied, in accordance with CETOP (European hydraulics and pneumatics committee) guide lines.

■ As of February 1998, the following 18 countries will be obliged to conform to CE mark legislation lceland, Ireland, United Kingdom, Italy, Austria, Netherlands, Greece, Liechtenstein, Sweden, Spain, Denmark, Germany, Norway, Finland, France, Belgium, Portugal, Luxembourg

■ EC Directives and Pneumatic Components

Machinery Directive

The Machinery Directive contains essential health and safety requirements for machinery, as applied to industrial machines e.g. machine tools, injection molding machines and automatic machines. Pneumatic equipment is not specified in Machinery Directive. However, the use of SMC products that are certified as conforming to EN Standards, allows customers to simplify preparation work of the Technical Construction File required for a Declaration of Conformity.

• Electromagnetic Compatibility (EMC) Directive

The EMC Directive specifies electromagnetic compatibility. Equipment which may generate electromagnetic interference or whose function may be compromised by electromagnetic interference is required to be immune to electromagnetic affects (EMS/immunity) without emitting excessive electromagnetic affects (EMI/emission).

Low Voltage Directive

This directive is applied to products, which operate above 50 VAC to 1000 VAC and 75 VDC to 1500 VDC operating voltage, and require electrical safety measures to be introduced.

• Simple Pressure Vessels Directive

This directive is applied to welded vessels whose maximum operating pressure (PS) and volume of vessel (V) exceed 50 bar/L. Such vessels require EC type examination and then CE marking.



national Standards

you to comply with EC directives and CSA/UL standards.



■ CSA Standards & UL Standards

UL and CSA standards have been applied in North America (U.S.A. and Canada) symbolizing safety of electric products, and are defined to mainly prevent danger from electric shock or fire, resulting from trouble with electric products. Both UL and CSA standards are acknowledged in North America as the first class certifying body. They have a long experience and ability for issuing product safety certificate. Products approved by CSA or UL standards are accepted in most states and governments beyond question.

Since CSA is a test certifying body as the National Recognized Testing Laboratory (NRTL) within the jurisdiction of Occupational Safety and Health Administration (OSHA), SMC was tested for compliance with CSA Standards and UL Standards at the same time and was approved for compliance with the two Standards. The above CSA NRTL/C logo is described on a product label in order to indicate that the product is approved by CSA and UL Standards.

■ TSSA (MCCR) Registration Products

TSSA is the regulation in Ontario State, Canada. The products that the operating pressure is more than 5 psi (0.03 MPa) and the piping size is bigger than 1 inch. fall into the scope of TSSA regulation.

Products conforming to CE Standard

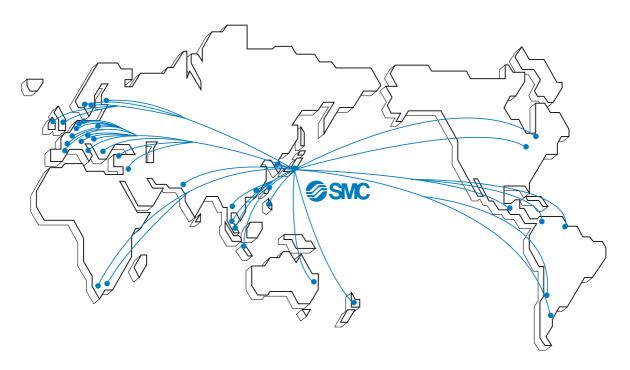


In this catalog each accredited product series is indicated with a CE mark symbol. However, in some cases, every available models may not meet CE compliance. Please visit our web site for the latest selection of available models with CE mark.

http://www.smcworld.com



SMC's Global Service Network



America

U.S.A. SMC Corporation of America

3011 North Franklin Road Indianapolis, IN 46226, U.S.A.

TEL: 317-899-4440 FAX: 317-899-3102

CANADA SMC Pneumatics (Canada) Ltd.

6768 Financial Drive Mississauga, Ontario, L5N 7J6 Canada

TEL: 905-812-0400 FAX: 905-812-8686

MEXICO SMC Corporation (Mexico), S.A. DE C.V.

Carr. Silao-Trejo K.M. 2.5 S/N, Predio San Jose del Duranzo

C.P. 36100, Silao, Gto., Mexico

TEL: 472-72-2-55-00 FAX: 472-72-2-59-44/2-59-46

CHILE SMC Pneumatics (Chile) S.A.

Av. La Montaña 1,115 km. 16,5 P. Norte Parque

Industrial Valle Grande, Lampa Santiago, Chile TEL: 02-270-8600 FAX: 02-270-8601

ARGENTINA SMC Argentina S.A.

Teodoro Garcia 3860 (1427) Buenos Aires, Argentina

TEL: 011-4555-5762 FAX: 011-4555-5762

BOLIVIA SMC Pneumatics Bolivia S.R.L. Avenida Beni Numero 4665

Santa Cruz de la Sierra-Casilla de Correo 2281, Bolivia

TEL: 591-3-3428383 FAX: 591-3-3449900

VENEZUELA SMC Neumatica Venezuela S.A.

Apartado 40152, Avenida Nueva Granada, Edificio Wanlac,

Local 5, Caracas 1040-A, Venezuela TEL: 2-632-1310 FAX: 2-632-3871

PERU (Distributor) IMPECO Automatizacion Industrial S.A.

AV. Canevaro 752, Lince, Lima, Peru

TEL: 1-471-6002 FAX: 1-471-0935

URUGUAY (Distributor) BAKO S.A.

Galicia 1650 esq. Gaboto C.P. 11200, Montevideo, Uruguay

TEL: 2-401-6603 FAX: 2-409-4306

BRAZIL SMC Pneumaticos Do Brasil Ltda

Rua. Dra. Maria Fidelis, nr. 130, Jardim Piraporinha-Diadema-S.P.

CEP: 09950-350, Brasil

TEL: 11-4051-1177 FAX: 11-4071-6636

COLOMBIA (Distributor) Airmatic Ltda.

Calle 18 69-05 Apart. Aereo 081045 Santa Fe de Bogotá, Colombia

TEL: 1-424-9240 FAX: 1-424-9260

Europe

U.K. SMC Pneumatics (U.K.) Ltd.

Vincent Avenue, Crownhill, Milton Keynes, MK8 0AN, Backinghamshire, U.K.

TEL: 01908-563888 FAX: 01908-561185

GERMANY SMC Pneumatik GmbH

Boschring 13-15 D-63329 Egelsbach, Germany

TEL: 06103-4020 FAX: 06103-402139

ITALY SMC Italia S.p.A.

Via Garibaldi 62 I-20061 Carugate Milano, Italy

TEL: 02-9271365 FAX: 02-9271365

FRANCE SMC Pneumatique S.A.

1 Boulevard de Strasbourg, Parc Gustave Eiffel, Bussy Saint Georges, F-77600

Marne La Vallee Cedex 3 France

TEL: 01-64-76-10-00 FAX: 01-64-76-10-10

SWEDEN SMC Pneumatics Sweden AB Ekhagsvägen 29-31, S-141 05 Huddinge, Sweden

TEL: 08-603-07-00 FAX: 08-603-07-10

SWITZERLAND SMC Pneumatik AG

Dorfstrasse 7, Postfach 117, CH-8484 Weisslingen, Switzerland

TEL: 052-396-3131 FAX: 052-396-3191

AUSTRIA SMC Pneumatik GmbH (Austria)

Girakstrasse 8, A-2100 Korneuburg, Austria

TEL: 0-2262-6228-0 FAX: 0-2262-62285

SPAIN SMC España, S.A.

Zuazobidea 14 Pol. Ind. Júndiz 01015 Vitoria, Spain

TEL: 945-184-100 FAX: 945-184-510

IRELAND SMC Pneumatics (Ireland) Ltd.

2002 Citywest Business Campus, Naas Road, Saggart, Co. Dublin, Ireland

TEL: 01-403-9000 FAX: 01-466-0385

NETHERLANDS (Associated company) SMC Pneumatics BV

De Ruyterkade 120, NL-1011 AB Amsterdam, Netherlands

TEL: 020-5318888 FAX: 020-5318880

GREECE (Distributor) S.Parianopoulos S.A.

7, Konstantinoupoleos Street 11855 Athens, Greece

TEL: 01-3426076 FAX: 01-3455578

DENMARK SMC Pneumatik A/S

Knudsminde 4 B DK-8300 Odder, Denmark

TEL: 70252900 FAX: 70252901

Europe

FINLAND SMC Pneumatics Finland OY

PL72, Tiistinniityntie 4, SF-02231 ESP00, Finland

TEL: 09-8595-80 FAX: 09-8595-8595

NORWAY SMC Pneumatics Norway A/S

Vollsveien 13C, Granfoss Næringspark N-1366 LYSAKER, Norway

TEL: 67-12-90-20 FAX: 67-12-90-21

BELGIUM (Distributor) SMC Pneumatics N.V./S.A.

Nijverheidsstraat 20 B-2160 Wommelgem Belguim

TEL: 03-355-1464 FAX: 03-355-1466

POLAND **SMC Industrial Automation Polska Sp.z.o.o.** ul. Konstruktorska 11A, PL-02-673 Warszawa, Poland

TEL: 022-548-5085 FAX: 022-548-5087

TURKEY (Distributor) Entek Pnömatik San.ve Tic. Ltd. Sti

Perpa Tic. Merkezi Kat:11 No.1625 80270 Okmeydani Istanbul, Türkiye

TEL: 0212-221-1512 FAX: 0212-221-1519

RUSSIA SMC Pneumatik LLC.

36/40 Sredny prospect V.O. St. Petersburg 199004, Russia TEL: 812-118-5445 FAX: 812-118-5449

CZECH SMC Industrial Automation CZ s.r.o. Hudcova 78a, CZ-61200 Brno, Czech Republic

TEL: 05-4121-8034 FAX: 05-4121-8034

HUNGARY **SMC Hungary Ipari Automatizálási kft.** Budafoki ut 107-113 1117 Budapest TEL: 01-371-1343 FAX: 01-371-1344

ROMANIA SMC Romania S.r.I.

Str. Frunzei, Nr. 29, Sector 2, Bucharest, Romania

TEL: 01-3205111 FAX: 01-3261489

SLOVAKIA SMC Priemyselná automatizáciá, s.r.o

Nova 3, SK-83103 Bratislava

TEL: 02-4445-6725 FAX: 02-4445-6028

SLOVENIA SMC Industrijska Avtomatilca d.o.o.

Grajski trg 15, SLO-8360 Zuzemberk, Slovenia

TEL: 07388-5240 FAX: 07388-5249

LATVIA SMC Pneumatics Latvia SIA

Šmerļa ielā 1-705, Rīga LV-1006 TEL: 777 94 74 FAX: 777 94 75

SOUTH AFRICA (Distributor) Hyflo Southern Africa (Ptv.) Ltd.

P.O.Box 240 Paardeneiland 7420 South Africa

TEL: 021-511-7021 FAX: 021-511-4456

EGYPT (Distributor) Saadani Trading & Ind. Services 15 Sebaai Street, Miami 21411 Alexandria, Egypt

TEL: 3-548-50-34 FAX: 3-548-50-34

Oceania/Asia

AUSTRALIA SMC Pneumatics (Australia) Pty.Ltd.

14-18 Hudson Avenue Castle Hill NSW 2154, Australia

TEL: 02-9354-8222 FAX: 02-9894-5719

NEW ZEALAND SMC Pneumatics (New Zealand) Ltd. 8C Sylvia Park Road Mt.Wellington Auckland, New Zealand

TEL: 09-573-7007 FAX: 09-573-7002

TAIWAN SMC Pneumatics (Taiwan) Co., Ltd.

17, Lane 205, Nansan Rd., Sec.2, Luzhu-Hsiang, Taoyuan-Hsien, TAIWAN

TEL: 03-322-3443 FAX: 03-322-3387

HONG KONG SMC Pneumatics (Hong Kong) Ltd.

29/F, Clifford Centre, 778-784 Cheung, Sha Wan Road, Lai Chi Kok, Kowloon,

Hong Kong

TEL: 2744-0121 FAX: 2785-1314

SINGAPORE SMC Pneumatics (S.E.A.) Pte. Ltd.

89 Tuas Avenue 1, Jurong Singapore 639520 TEL: 6861-0888 FAX: 6861-1889

PHILIPPINES SHOKETSU SMC Corporation

Unit 201 Common Goal Tower, Madrigal Business Park.

Ayala Alabang Muntinlupa, Philippines TEL: 02-8090565 FAX: 02-8090586

MALAYSIA SMC Pneumatics (S.E.A.) Sdn. Bhd.

Lot 36 Jalan Delima1/1, Subang Hi-Tech Industrial Park, Batu 3 40000 Shah Alam

Selangor, Malaysia

TEL: 03-56350590 FAX: 03-56350602

SOUTH KOREA SMC Pneumatics Korea Co., Ltd.

Woolim e-BIZ Center (Room 1008), 170-5, Guro-Dong, Guro-Gu,

Seoul, 152-050, South Korea

TEL: 02-3219-0700 FAX: 02-3219-0702

CHINA SMC (China) Co., Ltd.

7 Wan Yuan St. Beijing Economic & Technological Development Zone 100176, China

TEL: 010-67882111 FAX: 010-67881837

THAILAND SMC Thailand Ltd.

134/6 Moo 5, Tiwanon Road, Bangkadi, Amphur Muang, Patumthani 12000, Thailand

TEL: 02-963-7099 FAX: 02-501-2937

INDIA SMC Pneumatics (India) Pvt. Ltd.

D-107 to 112, Phase-2, Extension, Noida, Dist. Gautaim Budh Nagar,

U.P. 201 305, India

TEL: (0120)-4568730 FAX: 0120-4568933

INDONESIA (Distributor) P.T. Riyadi Putera Makmur

Jalan Hayam Wuruk Komplek Glodok Jaya No. 27-28 Jakarta 11180 Indonesia

TEL: 021-625 5548 FAX: 021-625 5888

PAKISTAN (Distributor) Jubilee Corporation

First Floor Mercantile Centre, Newton Road Near Boulton Market P.O. Box 6165

Karachi 74000 Pakistan

TEL: 021-243-9070/8449 FAX: 021-241-4589

ISRAEL (Distributor) Baccara Automation Control Kvutzat Geva 18915 Israel

TEL: 04-653-5960 FAX: 04-653-1445

SAUDI ARABIA (Distributor) Assaggaff Trading Est.

P.O. Box 3385 Al-Amir Majed Street, Jeddah-21471, Saudi Arabia

TEL: 02-6761574 FAX: 02-6708173

